Compact Dimensions – Maximum Performance TECTRA 6120









Perfect panel processing is our passion

Our engineers are among the world's best. Their visionary imagination and exceptional skill guarantee that our machines are the highest performance, most flexible and safest in the world today. Customers appreciate our capability to develop and produce excellent products quickly at equitable prices and high quality. Integrative, networked solutions are decisive for machining wood and panels worldwide.

This is why HOLZ-HER offers a range of products matched to one another and always develops a complete product series, from an entry-level machine right up through all performance ranges to the comprehensive top model. All service activities and product training courses are planned alongside new products. This ensures that, in addition to being offered a new machine, customers can also take advantage of a complete range of services. This focuses on practical solutions and greater customer benefit.

What you can expect from us

- We want to understand our customers and partners as well as we possibly can and we want to optimize and increase their success by providing them with innovative products and services.
- Close contact with our dealers as well as with end customers, cabinet makers, interior architects and industrial workshops is one of HOLZ-HER's particular strengths.
- HOLZ-HER places a great deal of value on providing above-average performance in all areas, looking ahead to the future, achieving continuity and consistency in development and design and perfecting production, as well as providing in-depth sales and service advice.
- The ability to recognize and anticipate trends is a key skill for strong companies like HOLZ-HER. This requires the qualifications of each and every employee to be kept up to date. For this reason, HOLZ-HER places a great deal of emphasis on professional training for young employees. A choice selection of advanced occupational courses and personal training keep the learning process going.





The WEINIG Group: Machines and systems for solid wood and panel processing

Innovative state-of-the-art technology, comprehensive services and system solutions through to turnkey production lines: the WEINIG Group is your partner for profitable processing of solid wood and panels. WEINIG quality and profitability give small businesses and industrial operations a decisive edge in the global competition.




The saw with the high performance range

The TECTRA 6120 series beam saws impress with their high performance. They are variable, compact and therefore even fit in shops where work areas require extremely economic planning. Nevertheless their cutting performance is far beyond standard. The free-supporting, torsionally rigid design of the base frame as well as the high quality equipment are distinguishing features of these panel cutting saws.

- Saw carriages, sawing units and rip fences are held precisely by ground V-guides, preventing vibration. This ensures clean and precise cuts over the long term.
- Electronically-controlled saw carriage, depending on the model, for extremely short cycle times and a high level of productivity. Also ideal as cutout equipment e.g. for precise grooves.
- Infinitely variable feed rate of 0 to 100 m/min (up to 70 m/min for the classic – optional 100 m/min).
- Saw carriage return speed of up to 130 m/min (up to 70 m/min for the classic – optional 130 m/min).

- The high quality rack-and-pinion drive offers high acceleration rates and rapid operating cycles without effort.
- Rip fence return speed of 100 m/min, positioning speed of 25 m/min (CE).
- Electronically-controlled pressure beam with optimized hub for short cycle times.
- Air cushion support tables and machine table depending on the model – for easy and careful material handling of heavy panel stacks.
- Enables perfect solutions for charging and lifting table or storage systems. The dynamic and lift versions are ideally equipped for charging thanks to the storage system and lifting table.





Your cutting - perfect and efficient

Automatic cutting

- Improved and easier handling.
- A1 quality of cuts.
- Shorter machining times.

Energy management

- Low energy consumption through efficient use.
- Fewer emissions.
- Optimized extraction technology.
- Software-controlled efficiency checks.

Simple work preparation


- Optimization software.
- Production schedule planning.
- QuickWork the perfect optimization assistant.
- Pre- and post-calculation.
- Material management and offcut storage.

Complete solutions

- Optimally prepared for charging systems, lifting table solutions and storage systems.
- Perfect for machine networking.



The intelligent energy management system – standard on all HOLZ-HER panel cutting saws.



TECTRA: The right step for the perfect cut


Automation of the operating procedures

- Data transfer from third-party programs.
- Three clicks to cut.
- Rapid and simple creation of cutting plans.
- Higher performance in cutting.
- The path to correct work preparation.
- Pre- and post-calculation of the cutting jobs.
- Ready for connection to third-party software and storage systems.
- Simple operation rotating and swiveling control panel at eye level.

Fast and reliable

- Most rapid programming of its type.
- Clear machine control.
- Simple and uncomplicated operation.
- Equipped for all your projects.
- Overview of order workload.
- Cost assessment.
- Proven safety for your employees.
- Harmonized workplace.
- Perfect ergonomics for your employees.
- Perfect, uniform cutting.

This is what your customers can expect from TECTRA.



We show you the easy step-by-step path to the perfect cut.

Perfect work preparation

The software for any order

Unique interface solution



Automation Pro –

the new dimension in machine networking

Pre- and post-calculation at the touch of a button

Seamless connection to your machine



Cutting optimization

Perfect utilization of material and high output thanks to intelligent software. Know your material and production costs now.

Production planning

Plan the production – monitor the manufacture. Also the perfect tool for post-calculation.

Saw blade protrusion up to 95 mm

The HOLZ-HER software package – the comprehensive solution for your cutting.

Sawing unit up to 15 kW



QuickWork

Three clicks to the finished cutting plan:

- Import the order
- Optimize the order
- Start optimized order at the machine

Direct cutting

Rapid implementation of manually entered individual and serial cuts.

Simple operation and identification of all parts

Rapid cutting cycles

Unlimited number of orders

Manufacture that inspires



OptiCut

High-performance optimization solution with material management incl. offcut storage and stress-release cuts (option for classic).

EasyPlan

The quick and simple tool for optimization at the machine by drag'n'drop. Including veneer and furniture front consideration.

CutControl 2

A perfectly designed workplace forms the basis for efficient and effortless work. Using the 21.5" control terminal, HOLZ-HER panel cutting saws meet all of a machine operator's requirements. The ergonomically adjustable shelf gives you the means of positioning up to two printers, scanners or keyboards for user friendliness.

- The 21.5" graphic user interface guarantees the largest possible overview with 3D real-time graphics and complete graphical processing support.
- The optimized display of information impresses in terms of "overview" (keys and functions that are not required are faded out).
- The self-explanatory interface is an essential feature of this, so that your employees can work properly and rapidly with the machine without a significant training outlay.
- Operating statuses, service and maintenance intervals and separately programmed energy management are displayed in real time.





- To be able to operate the CutControl even more easily and effectively, the TECTRA can be equipped with an optional touchscreen. The entire operation of the interface is adjusted for use by touch.
- All operating elements are laid out for ideal operability by mouse or by touch.
- Remote maintenance assistant, video monitoring, USB connection or use of many Windows support programs, as you would expect!


Perfect data flow in the HOLZ-HER programming network

- Programming
- Sawing
- Edgebanding
- CNC machining





DETAILS -



Bidirectional grooves

Using graphic groove and recess programming, you can create your desired components in the shortest possible time and see the programmed cutting result in real time. For you, this means a significant time gain, thanks to the bidirectional cutting sequence of your HOLZ-HER saw for grooves. Precise grooves are cut in the forward and reverse directions and valuable production time is saved.



Labeling system

The labeling module gives you the means of designing labels perfectly matched to your manufacture. Logo, bar code or data matrix code – create your individual label or use a predefined label.



Remnant management

From cutting to the printing of labels, the whole procedure is completed automatically, during which all remnants are checked in or out automatically. Even remnants that are added or removed manually can be managed seamlessly by the system.



Maintenance and service wizards

Detailed and easy-to-understand service and maintenance wizards in clear text and as picture guidelines for simplest implementation of all maintenance intervals.

If the machine is connected to the Internet, spare or wear parts can be ordered directly from the software.



"MultiStore" storage management offers cost savings and efficiency

With the "MultiStore" storage software from HOLZ-HER, you have all panel formats and even remnants firmly under control. You save a significant amount of material and no longer need to carry out time-consuming searches for remnants. Using the mobile "MultiScan" hand-held scanner, simply scan the bar code of the panel and see immediately on the display whether this part is available or if it has already been reserved for another order.

■ Remnant management

Fully-automatic check-in and check-out during cutting. Manual check-in and check-out of parts that are required.

Compartment fill display

The warehouse manages filling of the remnants box independently. You therefore maintain an overview of your operations and save valuable panel material.

Label printing

Even the labels for remnants can be designed as you require and ensure clear identification of the leftover pieces.

Bluetooth and wireless communication

The hand-held scanner equips you for future generations; whether Bluetooth or Wifi, the hand-held scanner can



TECTRA 6120 power and TECTRA 6120 classic

Reliable partner for optimum cutting

With the TECTRA 6120 power and TECTRA 6120 classic beam saws, HOLZ-HER has introduced a new era in equipment and precision for cutting for craftsmen and in shops with several individual and stack cuts.

Saw blade protrusion


The panel cutting saws of the TECTRA 6120 have a saw blade protrusion of 95 mm (82 mm for the classic) and are equipped as standard with a powerful 11 kW motor (7 kW for the classic). For greater performance, particularly for stack cutting, the TECTRA can be equipped with an optional powerful 15 kW drive (11 kW for classic) (Fig.1).

Intelligent workpiece clamps

The solid clamps are also available equipped with an optional intelligent control for the TECTRA 6120 power. For you, this means better cycle time and cutting quality (Fig. 6).

- Automatic, individual switch-on of the clamps by the cutting plan.
 No damage to the outside panel edges as the size of the workpiece is checked in advance and only the necessary clamps are used for tension.
- Automatic, infinite pressure control using material parameters.
- Safety circuit in the front access area.
- Highest level of safety for you and your machine operators.





Electronically positionable scoring saw

The position of the scoring saw on the TECTRA 6120 can be adjusted precisely on the control panel using the two motor-driven positioning axes for height and lateral adjustment. Valuable changeover time is saved in this way and a perfectly cut product is guaranteed (Fig. 5).

■ Electronically positionable grooving unit

The bidirectional grooving unit can be infinitely adjusted by electric motor to grooving depths from 0 to 30 mm. This function contributes to a significant time saving when manufacturing wide grooves and flexible panels, due to grooving in forward and reverse directions (Fig. 4).

Feed speed

Infinitely adjustable feed rates of up to 100 m/min and a return speed of 130 m/min. at the saw carriage ensure short cycle times. The solid design of the machine stand, the optimized extraction duct and the precise direct drive ensure optimum, uniformly cut products (Fig. 3).

Linear guides

Even in the classic version, TECTRA 6120 provides precision technology with ground linear guides on the saw carriage, on the sawing units and on the rip fence. A direct rack-and-pinion drive and proximity-type sensor for absolute dimensions guarantee maximum positioning accuracy (Fig. 2).



Only with HOLZ-HER 10 year guarantee on all linear guides.









TECTRA 6120 classic – perfect cutting for craftsmen

■ Workpiece clamps

The TECTRA 6120 classic has the first three workpiece clamps assembled closely, specifically for strip cutting. All clamps are mounted floating and can compensate for irregularities in panels/stacks by means of a linear guide (Fig.1).

Angle pressing device (pneumatic)

The pneumatically-controlled angle pressing device SinglePress (up to a maximum of 1200 mm) holds the workpieces securely and carefully in position, guaranteeing an exact cut, even with long workpieces. Optional program-controlled and routeoptimized devices are also available (infinitely up to 1200 mm). The time saving due to prepositioning is demonstrated in shorter cycle times and increased saw output (Fig. 2).

Stable support tables

For simple and careful handling of your panel material. When handling heavy panels or stacks of panels, the optional air cushion table is recommended (Fig. 3).

High operating convenience:

Optionaly each TECTRA provides movable support tables which can be adjusted easily and precisely on linear guides.



TECTRA 6120 power – the variable all-round solution for your operations

■ Double-finger workpiece clamps

Three double-finger workpiece clamps in the stop area of the TECTRA 6120 power allow narrow strips to be cut simultaneously with maximum stability. The floating type clamps compensate for tension in the panel stack using a linear guide (Fig. 4).

■ Angle pressing device (program-controlled)

The program-controlled angle pressure unit with rubberized, ball bearing pressure roller presses the material to be cut against the solid stop guide gently and precisely at right angles to the cutting line. For additional hold in the remnant cutting area, the TECTRA 6120 power can be equipped with the optional TwinPress system, with two rubberized pressure rollers (Fig. 5).


Solid air cushion table


The air cushioned machine tables ensure easy and gentle handling on the support tables with an air cushion before and after the cutting line. For more space when machining serial cuts, all support tables can be exchanged for the optional 2400 mm version (Fig. 6).

■ Trimming stops

For precise cutting e.g. on unveneered workpieces, optional pneumatically-controlled trimming stops are available (Fig. 7).









Charging and handling systems

For individual and efficient production

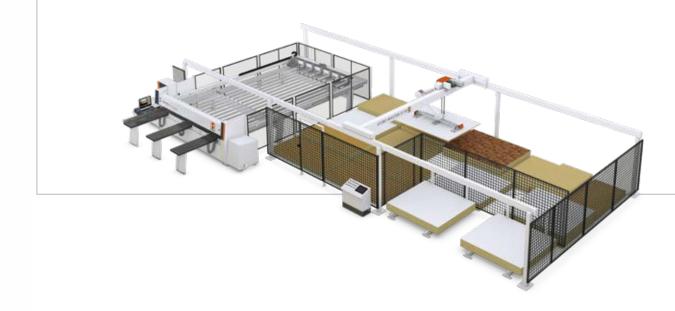
Customer requirements have been changing. Our modern society with its many cultural influences is reflected by highly divergent tastes. Custom solutions, taking the personal lifestyle of the customer into consideration, are the strength of small cabinetmaking shops. However economical handling of small batches is also expected from industrial shops today. A variety of decors, veneers and new

types of panel materials poses the problem of storage and effective handling of such material for all shops. HOLZ-HER is your competent partner in this sector and a pioneer for innovative solutions in automation of panel and material handling with very high savings potential. Profit from our expertise and make your production more profitable.





HOLZ-HER storage systems offer fully automated and intelligent processes as well as highly efficient use of available storage space. Mature, fully integrated software with chaotic storage management increases production capacity enormously.



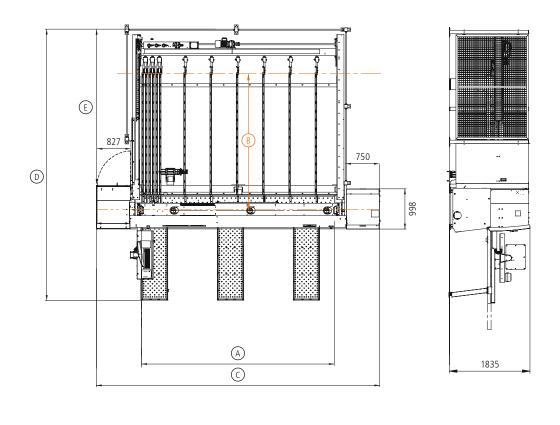


The lift solution for maximum material throughput

Solid precision lifting table for high-capacity mass production. The small space requirement and enormously high supporting capacity enable high-speed processing at high material throughput rates using package cuts. Select the appropriate version for optimal integration into your production process.

TECTRA 6120	classic	power	dynamic	lift	
	Х	Via vacuum storage system	Via vacuum storage system	Х	
Charging	X	Х	X	Via lifting table	
	Х	Stack aligner	Stack aligner	Stack aligner	
Saw blade protrusion 82 mm		95 mm	95 mm	95 mm	
	7.5 kW	11 kW	11 kW	11 kW	
	350 mm, Dia. saw blade	380 mm, Dia. saw blade	380 mm, Dia. saw blade	380 mm, Dia. saw blade	
Main sawing unit	11 kW	15 kW, Speed control	15 kW, Speed control	15 kW, Speed control	
	Automatic cutting length	Automatic cutting length	Automatic cutting length	Automatic cutting length	
	2.2 kW	2.2 kW	2.2 kW	2.2 kW	
	180 mm, Dia. saw blade				
Scoring unit	X	Speed control	Speed control	Speed control	
	Electronic adjustment	Electronic adjustment	Electronic adjustment	Electronic adjustment	
Post-forming	X	280 mm, Dia. saw blade	280 mm, Dia. saw blade	280 mm, Dia. saw blade	
Groove cutting equipment	Electronic positioning	Electronic positioning	Electronic positioning	Electronic positioning	
Saw carriage feed rate Forwards Backwards	1 – 70 m/min 70 m/min	1 – 100 m/min 130 m/min	1 – 100 m/min 130 m/min	1 – 100 m/min 130 m/min	
	1 — 100 m/min 130 m/min	Х	Х	Х	
Rip fence Positioner speed Return speed	25 m/min 100 m/min	25 m/min 100 m/min	25 m/min 100 m/min	25 m/min 100 m/min	
	3 Strip clamps	3 Double-finger clamps	3 Double-finger clamps	3 Double-finger clamps	
	2-6 Pieces	2-6 Pieces	2-6 Pieces	2–6 Pieces	
Workpiece clamps	Х	Intelligent workpiece clamps	Intelligent workpiece clamps	Intelligent workpiece clamps	
	х	Angle cut clamps	Angle cut clamps	X	
Angle presser	SinglePress Pneumatic (1 roll)	SinglePress Controlled (1 roll)	SinglePress Controlled (1 roll)	SinglePress Controlled (1 roll)	
	SinglePress Controlled (1 roll)	TwinPress Controlled (2 rolls)	TwinPress Controlled (2 rolls)	TwinPress Controlled (2 rolls)	
	Without air cushion	Х	X	Х	
Machine and support tables	With air cushion	With air cushion	With air cushion	With air cushion	
	Additional support tables	Additional support tables	Additional support tables	Additional support tables	
Trimming stops	Pneumatically-controlled	Pneumatically-controlled	Pneumatically-controlled	Pneumatically-controlled	
Screen 16:9	Multitouch 21,5"	Multitouch 21,5"	Multitouch 21,5"	Multitouch 21,5"	
Control	CutControl	CutControl	CutControl	CutControl	
Optimization	EasyPlan	EasyPlan	EasyPlan	EasyPlan	
	Office package	Office package	Office package	Office package	
	Automation Pro	Automation Pro	Automation Pro	Automation Pro	
	Printing software	Printing software	Printing software	Printing software	
Label system	Label printer	Label printer	Label printer	rinter Label printer	
	Bar code scanner	Bar code scanner	Bar code scanner	Bar code scanner	

Standard Optional X Not possible



TECTRA 6120	A (Cutting length)	B (Cutting width)	С	D*	E	Weight
classic						
3100 x 3100	3100 mm	3100 mm	5170 mm	6215 mm	3596 mm	4100 kg
4400 x 3100	4400 mm	3100 mm	6470 mm	6215 mm	3596 mm	4700 kg
4400 x 4250	4400 mm	4250 mm	6470 mm	7315 mm	4696 mm	4900 kg
power						
3100 x 3100	3100 mm	3100 mm	5170 mm	6215 mm	3596 mm	4100 kg
3100 x 4250	3100 mm	4250 mm	5170 mm	7315 mm	4696 mm	4300 kg
4400 x 3100	4400 mm	3100 mm	6470 mm	6215 mm	3596 mm	4700 kg
4400 x 4250	4400 mm	4250 mm	6470 mm	7315 mm	4696 mm	4900 kg
dynamic						
4400 x 4250	4400 mm	4250 mm	6470 mm	10,565 mm**	7946 mm**	5000 kg
4400 x 6500	4400 mm	6500 mm	6470 mm	9815 mm	7196 mm	5500 kg
lift 2200						
4400 x 4200	4400 mm	4200 mm	6470 mm	9990 mm	7369 mm	6200 kg
lift 2500						
4400 x 4200	4400 mm	4200 mm	6470 mm	9990 mm	7369 mm	6300 kg



The technical data specified is intended for reference only. HOLZ-HER woodworking machines are subject to constant development and are therefore subject to modification without prior notice. The illustrations are therefore not binding. Some of the machines shown also contain special equipment not included as a standard feature. For clarity, some of the machines are shown without protective hood.

Picture credits:

- »Werbefotografie Weiss«;
 »Deutschland, Bayern, München, Männer und Frauen diskutieren im Büro« © Westend61 Fotolia.com;
 »Geschäftsleute in Bürogemeinschaft« © Westend61 Fotolia.com

UK – HOLZ-HER 3708 45 – Printed in Germany/Imprimé en Allemagne Printed on: 22.05.2019 – First edition: 06.05.2015

Your authorized HOLZ-HER dealer



HOLZ-HER GmbH Plochinger Straße 65 72622 Nürtingen Germany

T +49 (0) 70 22 702-0 kontakt@holzher.com www.holzher.com